



Typical Features

- ◆ Wide input voltage range: 85-265VAC/120-380VDC
- ◆ No load power consumption≤0.3W
- ◆ Transfer efficiency (typ. 78%)
- ◆ Switching Frequency: 65KHz
- ◆ Protections: Short Circuit, over current
- ◆ Isolation 4000Vac
- ◆ Meet IEC60950/UL60950/EN60950 Standard
- ◆ 6 side shield plastic case, meet UL94 V-0
- ◆ PCB mounting



Application Field

FA10-220E05XXE2D4 Series----- a compact size, high efficient power converter offered by Aipu.

It features universal input voltage, DC and AC dual-use, low ripple, low temperature rise, low power consumption, high efficiency, high reliability, safer isolation, good EMC performance, meet EN55032, IEC/EN61000 standard. It widely used in power, industrial, instrument and smart home applications. For harsh EMC environment, the application circuit in the datasheet is strongly recommended.

Typical Product List

Certifi cate	Model	Output Specification					Max.	Ripple&	Efficiency@
		Power	Voltage 1	Current 1	Voltage 2	Current 2	Capacitive	Noise 20MHz	Full Load,
							Load	(TYP.)	220Vac(TYP.)
		(W)	Vo1(V)	lo1(m A)	Vo2(V)	lo2(m A)	u F	mVp-p	%
/	FA10-220E0505E2D4	10	5	1800	5	200	1000/470	80/100	75
	FA10-220E0512E2D4	10	5	1500	12	200	1000/470	80/100	78
	FA10-220E0524E2D4	10	5	1000	24	200	3000/170	80/120	83

Note 1: Due to space limitations, above is only a part of our product list, please contact our sales team for more items.

Note 2:."*" is model under developing.

Note 3: The typical output efficiency is based on that product is full loaded and burned-in after half an hour.

Note 4: The fluctuation range of full load efficiency(%, TYP) is $\pm 2\%$, full load output efficiency= total output power/module's input power.

Input Specification

ltem	Operating Condition	Min.	Тур.	Max.	Unit	
Input Valtage Denge	AC Input	85	220	265	VAC	
Input Voltage Range	DC Input	120	310	380	VDC	
Input Frequency Range	-	47	50	63	Hz	
land Command	100VAC	/	/	0.25		
Input Current	220VAC	/	/	0.13		
Surga Current	115VAC	/	/	10	A	
Surge Current	220VAC	/	/	20		





Leakage Current	-			0.5mA TYP/230V	AC/50Hz			
External fuse								
recommended value	-		1A-2A/250VAC slow-fusing					
Hot plug	-			Unavailable	е			
Remote control terminal	-			Unavailable	e			
Output Specification								
ltem	Operatir Conditio	_	Min.	Тур.	Max.	Unit		
	Full input	Vo1	-	±2.0	±3.0	%		
Voltage Accuracy	voltage range Any load	Vo2	-	±2.0	±5.0	%		
li B. Li		Vo1	-	-	±0.5	%		
Line Regulation	Nominal Load	Vo2	-	-	±1.5	%		
	Nominal input	Vo1	-	-	±2.0	%		
Load Regulation	voltage 20%~100% load	Vo2	-	-	±3.0	%		
	Input 115V	AC	-	-				
No load power consumption	Input 220VAC		-	- 0.3		W		
	Single Output		0	-	-	%		
Minimum load	Dual output common grounded		-	-	10	%		
	Dual output isolated		-	-	10			
	Input 115VAC (full load)		-	2500	-			
Turn-on Delay Time	Input 220VAC (full load)		-	1000	-	mS mS		
	Input 115VAC(full load)		-	50	-			
Power-off Holding Time	Input 220VA	C(full		80	-	mS		
Output Dynamic	25%~50%~25%		Oversh	%				
Characteristics	50%~75%~50%		Reco	mS				
Output Overshooting	Full input voltage			%				
Short Circuit Protection	range		Contin	Hiccup				
Drift Coefficient	-		- ±0.03% -			%/°C		
Over Current Protection	Input 220VAC		≥120	Hiccup				
General Specifications								
ltem	Item Operating Condition		Min.	Тур.	Max.	Unit		





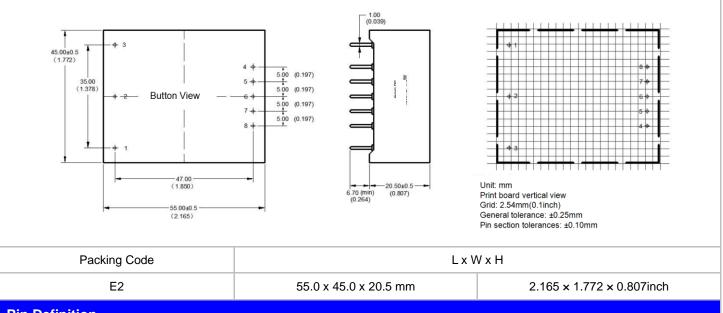
Switching Frequency	-	-	65	-	KHz		
Operating Temperature	-	-40	-	+75	°C		
Storage Temperature	-	-40	-	+85			
0.11 : T	Wave-soldering		260±4°C, timing	5-10S			
Soldering Temperature	Manual-soldering	360±8°C, timing 4-7S					
Relative Humidity	-	10	-	90	%RH		
Isolation Voltage	Input-Output Test 1min, leakage current≤5mA	4000	-	-	VAC		
Insulation Resistance	Input-Output@DC500	100 -		-	МΩ		
Safety Standard	-	EN60950、IEC60950					
Vibration	-	10-55Hz,10G,30Min,along X,Y,Z					
Safety Class	-	CLASSII					
Class of Case Material	-	UL94 V-0					
MTBF	-	MIL-HDBK-217F@25°C>300,000H					
EMC Characteristics							
Total Item Sub Item		Test Standard Class					
F141	CE	CISPR22/EN55032 CLASS B					
EMI	RE	CISPR22/EN55032 CLASS B					
	+		+				

EMC	Characteristics					
Total Item		Sub Item	Test Standard	Class		
	ENAL	CE	CISPR22/EN55032	CLASS B		
	EMI	RE	CISPR22/EN55032	CLASS B		
	EMS	RS	IEC/EN61000-4-3	10V/m Perf.Criteria B (see recommended circuit Photo 1)		
		CS IEC/EN61000-4-6		3Vr.m.s Perf.Criteria B (see recommended circuit Photo 1)		
EMC		ESD IEC/EN61000-4-2		Contact ±6KV / Air ±8KV Perf.Criteria B		
		Surge	IEC/EN61000-4-5	±1KV Perf.Criteria B		
		EFT	IEC/EN61000-4-4	±2KV Perf.Criteria B		
		Voltage dips, short interruptions and voltage variations immunity	IEC/EN61000-4-11	0%~70% Perf.Criteria B		

Packing Dimension







Pin Definition

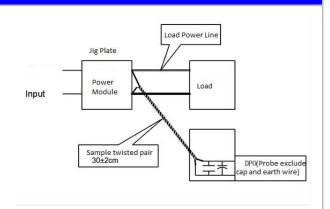
Pin-out	1	2	3	4	5	7	8
Dual output but	FG	AC(NI)	AC(L)	+Vo2	-Vo2	+Vo1	-Vo1
isolated (E)		AC(N)	AC(L)	+ 002	-702	+001	-701

Note: If the definition of pin is not in accordance with the model selection manual, please refer to the label on actual item.

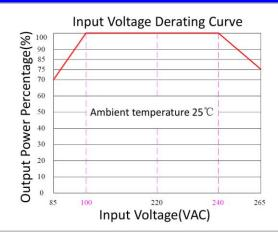
Ripple& Noise Test: (Twisted Pair Method 20MHZ bandwidth)

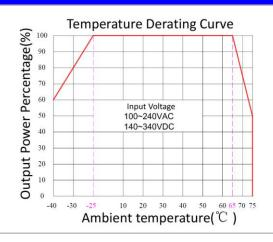
Test Method:

(1) 12# twisted pair to connect, Oscilloscope bandwidth set as 100M bandwidth probe, terminated with polypropylene capacitor and 10uF high frequency low resistance electrolytic capacitor in parallel, oscilloscope set as Sample pattern. (2) Input terminal connect to power supply, output terminal connect to electronic load through jig plate, Use 30cm±2 cm sampling line, Power line selected from corresponding diameter wire with insulation according to the flow of output current.



Product Characteristic Curve





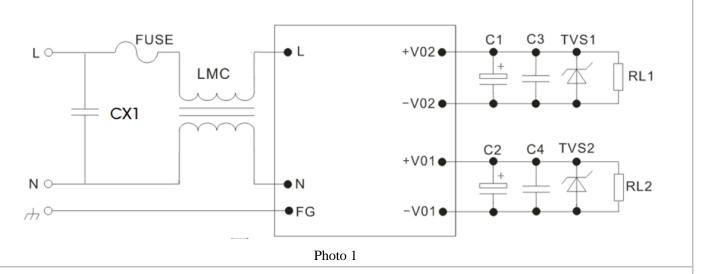




Note

- 1: Input Voltage should be derated base on Input Voltage Derating Curve when it is 85~100VAC/ 240~265VAC/ 120~140VDC/ 340~380VDC.
- 2: Our product is suitable to use under natural air cooling environment, if use it under closed condition, please contact with us.

Typical EMC Circuit and Recommended Specification



Note 1:

- 1) FUSE is recommended to use 2A~250Vac, block type;
- 2) LMC is Common mode inductor, recommended to 30mH;
- 3) CX1 is X capacitor, recommend to use 0.22uF/275Vac;
- 4) MOV is voltage dependent resistor, recommended to model 10D511K;
- 5) C1, C2 choose high frequency low impedance electrolytic capacitor, the capacitance lower than capacitive load, withstand voltage value is above 1.5 times more than output voltage;
- 6) C3, C4 choose 0.1uF ceramic chip capacitor, withstand voltage value is above 1.5 times more than output voltage;
- 7) TVS1 is TVS2 tube: 5V output recommended: SMBJ7.0A, 9V output recommended: SMBJ12.0A, 12V output recommended: SMBJ20A, 15V output recommended: SMBJ20.0A, 24V output recommended: SMBJ30.0A, 48V output recommended: SMBJ64A.

Note:

- 1. The product should be used under the specification range, otherwise it will cause permanent damage to it.
- 2. Product's input terminal should connect to fuse;
- 3.If the product is not worked under the load range(below the minimum load or beyond the load range), we cannot ensure that the performance of product is in accordance with all the indexes in this manual;
- 4.Unless otherwise specified, data in this datasheet are tested under conditions of Ta=25°C, humidity<75% when inputting nominal voltage and outputting rated load(pure resistance load);
- 5.All index testing methods in this datasheet are based on our Company's corporate standards
- 6. The performance indexes of the product models listed in this manual are as above, but some indexes of non-standard model products will exceed the above-mentioned requirements, please directly contact our technician for specific information;
- 7. We can provide customized product service;
- 8. The product specification may be changed at any time without prior notice.